

ITEM NO. D5773-32

HESTON 36" STORAGE COUNTER TABLE SET W/2 CHAIRS

Thank you for purchasing this quality product. Be sure to check all packing materials carefully for small parts, which may have come loose inside the carton during shipment. Identify and count all items and compare with the PARTS LIST and/or HARDWARE LIST shown below.

Caution: Please read the instructions thoroughly before assembly.

- 1. We recommend that you assemble this product with the assistance of another person; this will make the assembly easier, and will help eliminate damage to the product or injury to persons during assembly.
- 2. Please do not over tighten screws or bolts until the assembly is completed.
- 3. Please put all parts on a non-abrasive floor before assembly, and follow the assembly steps to assemble your newly purchased product correctly and efficiently.

PARTS LIST

HARDWARE LIST

NO.	COMPONENT	SKETCH	QTY.	NO.	COMPONENT	SKETCH	QTY.
А	CHAIR BACK		2 PCS	1	FLAT WASHER 1/4" DIA.		20 PCS
В	SEAT FRAME		2 PCS	2	SPRING WASHER 1/4" DIA.		20 PCS
С	CUSHION SEAT		2 PCS	3	BOLT 1/4" x 1 1/2"		4 PCS
D1	FRONT LEG (LEFT)	•	2 PCS	4	BOLT 1/4" x 2 1/2"		8 PCS
D2	FRONT LEG (RIGHT)	•	2 PCS	5	BOLT 1/4" x 3 1/4"		8 PCS
E1	SIDE STRETCHER (LEFT)	Φ	2 PCS	6	WOOD SCREW 5/32" x 1 1/2"	√	24 PCS
E2	SIDE STRETCHER (RIGHT)	- 39	2 PCS	7	ALLEN KEY M4		1 PC
F	FRONT STRETCHER	(-	2 PCS				

MADE IN VIETNAM

PAGE: 1 OF 4



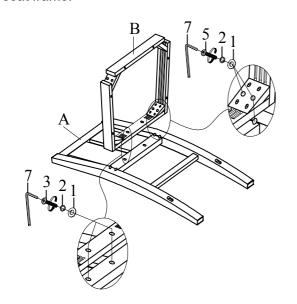
ITEM NO. D5773-32

HESTON 36" STORAGE COUNTER TABLE SET W/2 CHAIRS

To assemble the chairs, please follow the following steps and repeat for each chair:

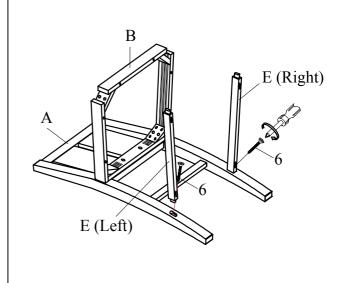
STEP 1

Lay the chair back on soft clean surface and install the seat frame.



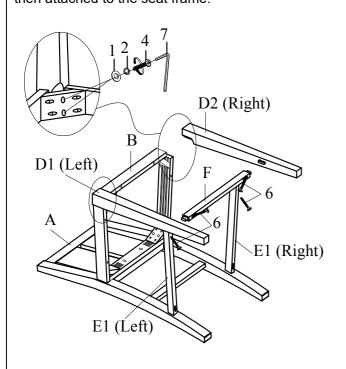
STEP 2

Insert side stretchers with wood screws.



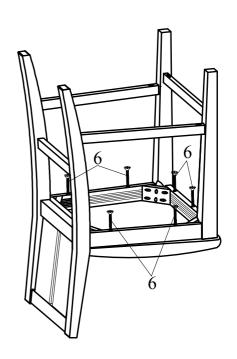
STEP 3

Install front stretcher into the holes of the front legs then attached to the seat frame.



STEP 4

Place the assembled seat frame on the cushion seat and attach with wood screws.



MADE IN VIETNAM

PAGE: 2 OF 4



ITEM NO. D5773-32

HESTON 36" STORAGE COUNTER TABLE SET W/2 CHAIRS

PARTS LIST

HARDWARE LIST

	PAR	19 F19 I			HARD	١
NO.	COMPONENT	SKETCH	QTY.	NO.	COMPONENT	
А	TABLE TOP		1 PC	1	FLAT WASHER 5/16" DIA.	
В	BOX PANEL		1 PC	2	SPRING WASHER 5/16" DIA.	
C1	FRONT LEG LEFT		1 PC	3	LONG BOLT 1/4" x 63 MM	
C2	FRONT LEG RIGHT	and the same of th	1 PC	4	SHORT BOLT 1/4" x 35 MM	
D1	BACK LEG LEFT	00	1 PC	5	ALLEN KEY 4 MM	
D2	BACK LEG RIGHT		1 PC	6	WOOD SCREW 4 x 38 MM	
Е	CENTER STRETCHER		1 PC			
F	OUTER STRETCHER	The state of the s	1 PC			

NO.	COMPONENT	SKETCH	QTY.
1	FLAT WASHER 5/16" DIA.		8 PCS
2	SPRING WASHER 5/16" DIA.		8 PCS
3	LONG BOLT 1/4" x 63 MM		8 PCS
4	SHORT BOLT 1/4" x 35 MM		6 PCS
5	ALLEN KEY 4 MM		1 PC
6	WOOD SCREW 4 x 38 MM	-caaaaaaaa()	4 PCS



ITEM NO. D5773-32

HESTON 36" STORAGE COUNTER TABLE SET W/2 CHAIRS

To assemble the table, please follow the following steps:

